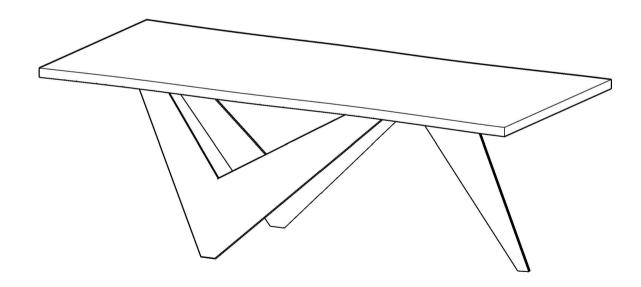


# **ASSEMBLY INSTRUCTIONS.**

BIRD DINING TABLE VE-1068-24



THANK YOU FOR YOUR PURCHASE!

## PARTS AND HARDWARE.

#### **PARTS LIST**

NO.	DESCRIPTION	IMAGE	Q'TY
P1	TABLE TOP		1
P2	METAL BASE		2
P3	METAL BASE		1

#### **HARDWARES LIST**

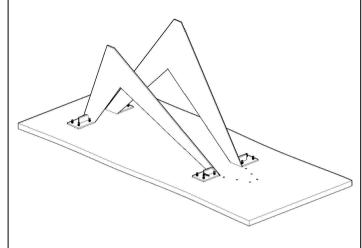
NO.	DESCRIPTION	IMAGE	Q'TY
H1	ALLEN BOLT 8x20mm		22
H2	WASHER	0	22
НЗ	ALLEN KEY 5mm		1

### NOTES.

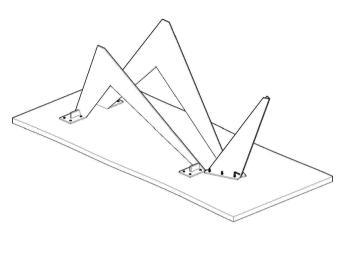
Thank you for purchasing this quality product! Be sure to check all packing material carefully for small part that may have come loose inside the carton during shipping.

**CAUTION:** The item is heavy, assembly should be performed by two people.

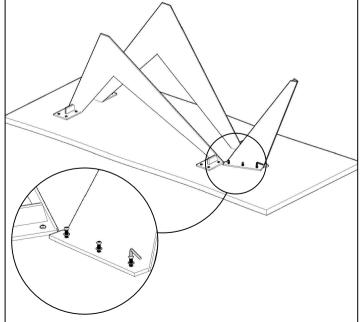








STEP 3.



STEP 4.

