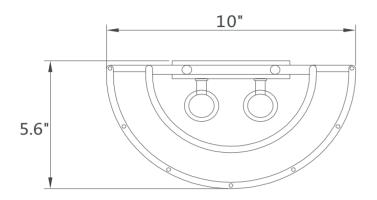
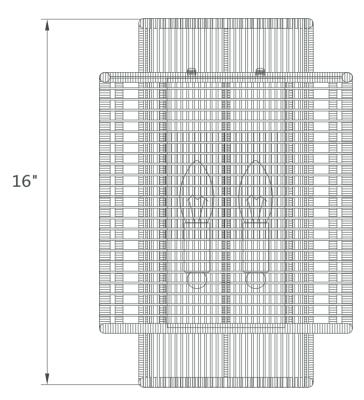



LIGHTING THE WAY FOR SIXTY YEARS

ASSEMBLY INSTRUCTION MODEL #JAY-A5002-BS







All electrical components must be

installed by a licensed electrician

in accordance with the National

Electric Code and the appropriate

local electrical codes.





You will need 2-Candelabra Base Bulb

40 Watts Recommended 60 Watts Max.

USE LED BULBS FOR EXTENDED USE

THIS FIXTURE IS DAMP RATED

How to Install

- 1.Do a complete check of all parts and components before you start installation.
- 2.Install the backplate onto the outlet box,securing it with the ball nuts.
- 3.Place the metal frame over the backplate and secure it with ball nuts.



LIGHTING THE WAY FOR SIXTY YEARS

PART NUMBER MODEL #JAY-A5002-BS

