INSTALLATION INSTRUCTIONS



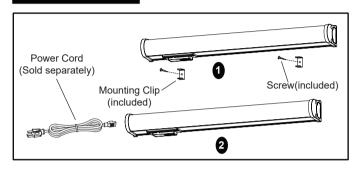
TUNABLE LED RIGID LINEAR FIXTURE

SG250-08-SWC-WH/ SG250-12-SWC-WH/ SG250-24-SWC-WH/ SG250-36-SWC-WH/ SG250-48-SWC-WH/ SG250-60-SWC-WH

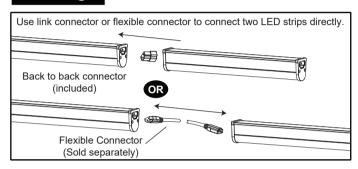
BEFORE YOU START:

- Please check local electrical codes before beginning
- Turn power off before installing
- Make sure to use properly rated wire

Power Cord

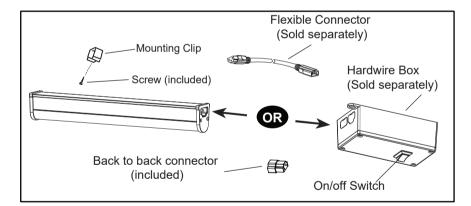


Linking

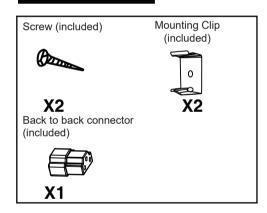


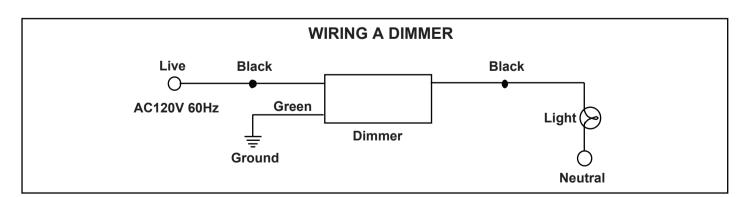
Note: The maximum number of fixtures that can be interconnected with either flexible wire connectors or link connectors is 10.

Hardwire



Parts Included







www.jescolighting.com support@iescolighting.com Tech Support: 855.592.0029

15 Harbor Park Drive 219 South 6th Ave Port Washington, NY 11050 Main Line: 800.527.7796 Fax Line: 855.265.5768

City of Industry, CA 91746

Main Line: 855.654.0110 Fax Line: 626.333.2955