NUTP14 Series

24V High Output COB LED Tape Light Source: 4.5W/ft. LED

450lm/ft.

PRODUCT DESCRIPTION

24V COB LED Tape creates an uniform seamless line of light, without the need for additional diffused covers or accessories. Producing over 450 lumens per foot in dedicated color temperatures, tape light is a perfect solution for low clearance or reflective surfaces to eliminate all glare or dotting.

FEATURES

- · 24V system requires Class 2 LED driver
- · Seamless COB eliminates LED dotting
- · Over 450 lumens at 4.5W per foot
- Dedicated color temperatures (2700K, 3000K, 3500K, 4000K)
- · Cuttable every 1.79" and connectable with accessories
- · Easy installation with 3M™ adhesive pre-installed
- cULus listed for indoor dry locations (IP20 rated)

SPECIFICATION

Construction: Uncoated LED tape can be cut every 1.79" at marked intervals. Cutting does not effect circuit and can be connected to accessories. Each roll includes (1) 12" power cord, clear mounting clips and screws.

Mounting: Tape light includes pre-installed $3M^{\text{m}}$ adhesive tape for simple installation. Optional channels or clips are available.

NATLCB-709: Clear Mounting Clips (pack of 15)

NATL-C23: 4' Shallow Recessed Channel

NATL2-C23: 4' Shallow Recessed Channel

NATL-C24: 4' Shallow Channel

NATL2-C24: 4' Shallow Channel

NATL-C25: 4' Deep Recessed Channel

NATL2-C25: 4' Deep Recesed Channel

NATL-C26: 4' Deep Channel

NATL2-C26: 4' Deep Channel

ELECTRICAL

Input Voltage: 24VDC

Lumens / Wattage: 450lm / 4.5W per foot Color Temperature: 2700K, 3000K, 3500K or 4000K

Color Rendering Index: 90+ CRI

Beam Spread: 120° Wide Flood
Operating Temperature: -20°C to 45°C

Dimming: Specified by driver **Maximum Length:** 16.4' max.

ACCESORIES

NATLCB-708: 12" Hardwire Power Cord

NATLCB-708/BC: 6" Power Cord w/Power Line Connector

NATLCB-707: End to End Connector NATLCB-703: 3" Linking Cable NATLCB-706: 6" Linking Cable NATLCB-718: 18" Linking Cable NATLCB-736: 36" Linking Cable

NATLCB-772: 72" Linking Cable NATLCB-L: L Connector NATLCB-T: T Connector

NATLCB-X: X Connector

LABELS AND LISTINGS

- · cULus Listed for Dry Location
- IP20 rated
- · RoHS compliant
- 5-Year Limited Warranty









Type

Project


Catalog No.

Notes

Performance Data		
Part Number	Lumens Per Foot	CCT
NUTP14-COB24CVXX-927	409lm/ft.	2700K
NUTP14-COB24CVXX-930	431lm/ft.	3000K
NUTP14-COB24CVXX-935	449lm/ft.	3500K
NUTP14-COB24CVXX-940	469lm/ft.	4000K

PRODUCT IMAGES & DIMENSIONS





Optional Accessories

Description

NATLCB-708 = 12" Hardwire Power Cord

NATLCB-708/BC = 6" Power Cord with Female Power Line Connector

NATLCB-707 = End to End Connector

NATLCB-703 = 3" Linking Cable

NATLCB-706 = 6" Linking Cable **NATLCB-718** = 18" Linking Cable

NATLCB-736 = 36" Linking Cable

NATLCB-736 = 36 Linking Cable

NATLCB-L = L Connector

NATLCB-T = T Connector

NATLCB-X = X Connector

NATL-C23 = 4' Shallow Recessed Channel

NATL2-C23 = 4' Shallow Recessed Channel

NATL-C24 = 4' Shallow Channel

NATL2-C24 = 4' Shallow Channel NATL-C25 = 4' Deep Recessed Channel

NATL2-C25 = 4' Deep Recessed Channel

NATL-C26 = 4' Deep Channel NATL2-C26 = 4' Deep Channel

NATLCB-709 = Clear Mounting Clips (pack of 15)

24V High Output COB LED Tape Light Roll

 Length
 Color Temperature

 NUTP14-C0B24CV16 = 16' Roll
 -927 = 2700K

 NUTP14-C0B24CV100 = 100' Roll
 -930 = 3000K

 -935 = 3500K
 -940 = 4000K

Example: NUTP14-COB24CV16-930 = 16.4' 24V High Output COB LED Tape Light Roll, 3000K



NUTP14 Series

24V High Output COB LED Tape Light Accessories

Type Project Catalog No. **Notes**



12" Hardwire Power Cord

NATLCB-708

12" Cable used to hardwire tape light to a compatible 24VDC LED driver.



6" Power Cord w/Power Line Connector

NATLCB-708/BC

6" Cable used to connect tape light to a compatible 24VDC LED driver with power line connector.



End to End Connector

Connects two tape light sections together.



3" Linking Cable

NATLCB-703

3" Cable used to connect two sections of NUTP14 tape light.



6" Linking Cable

NATLCB-706


6" Cable used to connect two sections of NUTP14 tape light.



18" Linking Cable

NATLCB-718

18" Cable used to connect two sections of NUTP14 tape light.



36" Linking Cable

NATLCB-736


36" Cable used to connect two sections of NUTP14 tape light.

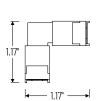


72" Linking Cable

NATLCB-772

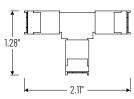
72" Cable used to connect two sections of NUTP14 tape light.





Connects two tape light sections together.



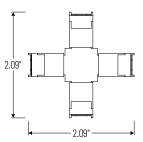


T Connector

NATLCB-T

Connects three tape light sections together.






X Connector

NATLCB-X

Connects four tape light sections together.


L Connector

Type
Project
Catalog No.
Notes



4' Shallow Recessed Channel

NATL-C23A Aluminum Finish Used to mount NUTP14 tape light recessed in a surface. 4' length and field cuttable. Diffused lens and end caps are included.




4' Shallow Recessed Channel

NATL2-C23A Aluminum Finish
Used to mount NUTP14 tape light recessed in a
surface. 4' length and field cuttable. Diffused
lens, end caps and mounting hardware are
included.




4' Shallow Channel

NATL-C24A Aluminum Finish
NATL-C24B Black Finish
NATL-C24W White Finish
Used to mount NUTP14 tape light to flat
surface. 4' length and field cuttable. Diffused
lens and end caps are included.



4' Shallow Channel

NATL2-C24A Aluminum Finish Used to mount NUTP14 tape light to flat surface. 4' length and field cuttable. Diffused lens, end caps and mounting hardware are included.




4' Deep Recessed Channel

NATL-C25A Aluminum Finish
Used to mount NUTP14 tape light recessed
in a surface. 4' length and field cuttable.
Diffused lens and end caps are included.



4' Deep Recessed Channel

NATL2-C25A Aluminum Finish
Used to mount NUTP14 tape light recessed in a
surface. 4' length and field cuttable. Diffused
lens, end caps and mounting hardware are
included.




4' Deep Channel

NATL-C26A Aluminum Finish
NATL-C26W White Finish
Used to mount NUTP14 tape light to flat
surface. 4' length and field cuttable. Diffused
lens and end caps are included.



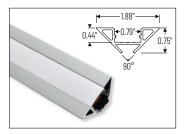
4' Deep Channel

NATL2-C26A Aluminum Finish
Used to mount NUTP14 tape light to flat
surface. 4' length and field cuttable. Diffused
lens, end caps and mounting hardware are
included.



4' J-Style Channel

NATL-C27A Aluminum Finish Used to mount NUTP14 tape light to flat surface. 4' length and field cuttable.



4' Corner Channel

NATL-C28A Aluminum Finish
NATL-C28B Black Finish
NATL-C28W White Finish
Used to mount NUTP14 tape light to a corner.
4' length and field cuttable. Diffused lens and end caps are included.



Clear Mounting Clips

NATLCB-709

Pack of 15 clear mounting clips and screws to mount NUTP14 tape light to flat surface.

NUTP14 Series

24V High Output COB LED Tape Light Drivers & Accessories



Project

Catalog No.

Notes



Direct Plug-In LED Driver

NATL-524W 24V 24W NATL-545W 24V 45W

Input Voltage: 120V Cable Length: 6'



Direct Plug-In LED Driver

NATL-596W 24V 96W

Input Voltage: 120V Input Wire: 44" Cord and Plug Output Wire: 58" Power line connector



Class II Hardwire LED Driver

NATL-5030HW 24V 30W NATL-5100HW 24V 81.6W

Input Voltage: 120-240V Dimming: Non-Dimmable Includes: 10' Power Line Connector



Class II Hardwire LED Driver 0-10V Dimming

NATL-5096-24-HWD10 24V 96W

Input Voltage: 120-277V Dimming: 0-10V

Includes: 10' Power Line Connector



Class II Hardwire LED Driver **ELV** Dimming

NATLED-5040HW 24V 40W

Input Voltage: 120V Dimming: ELV

Includes: 10' Power Line Connector



Class II Hardwire LED Driver MLV Dimming

NMT-48/24C2D1

Input Voltage: 120V Dimming: Magnetic Low Voltage Includes: 10' Power Line Connector

48W



Class II Hardwire LED Driver with Breakers, MLV Dimming

NMT-303/24C2D1 NMT-303/24C2D1

120V input 277V input

Input Voltage: 120V or 277V Dimming: Magnetic Low Voltage

Breakers: (3) 100W

Note: Power Line Connector(s) not included



Class II Hardwire LED Driver with Regulator, MLV Dimming

NMTD-60/24D NMTD-96/24D

24V RNW 24V 96W

Input Voltage: 120-277V Dimming: Magnetic Low Voltage Regulator: Integral regulator for constant current and voltage Includes: 10' Power Line Connector



NEXUS® All-in-One LED Driver and Dimmer

NATL-SWEX100/24A 24V 100W NATL-SWEX60/24A

Input Voltage: 120V Dimming: Integral Dimmer **Description:** Eliminates the driver and allows 120V input and 24V output from a single gang box. 100-5% dimming and on/off switch.

24V 60W



Power Line Connector

NALTL-10 10' Power Line NALTI-30 30' Power Line

For use with Class II drivers, Carries output from driver, requires power line interconnectors

NATL-302W 5" Splitter

Splits power line connector into two separate leads, requires power line cable.



Touch Dimmer with Memory

NATL-518W

72W max., no power fail memory, touch on/off and hold to dim.



Low Voltage Splice Box

NATL-415W

Use to join low voltage lead to power line connector.



Terminal Block

NATL-407 4-Way 2-3/8"L x 1-1/8"W x 7/8"D

NATL-408 8-Way 4"L x 1-1/8"W x 7/8"D



Wire Clip, Plastic - 10pk

NATL-404W J-Clip NATL-405W Over the Wire NATL-406W Square Clip

