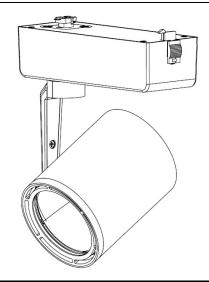
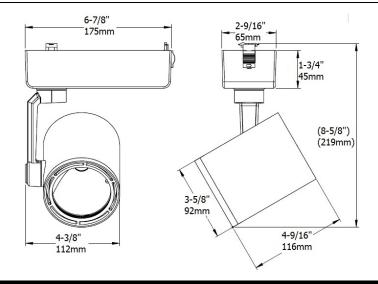


Туре Project Catalog No.





## DESCRIPTION

Line voltage LED track fixture suitable for retail, commercial and hospitality general lighting, accent and display applications.

### CONSTRUCTION

Complete die-cast construction.

No exposed wiring.

Powder coat paint.

330° horizontal, 90° vertical aim adjustment.

Provides electrical and mechanical connection to track.

#### **ELECTRICAL**

120VAC 50/60Hz Input

Input Power 27W Efficacy 89 lm/W Power Factor >0.9

Dimming 5%, refer to recommended dimmers list

TRIAC (forward-phase or leading edge) ELV (reverse-phase or trailing-edge)

**LED** 

CCT 2700K, 3000K, 3500K, 4000K CRI 80 (2700K, 3000K, 3500K, 4000K)

90 (2700K, 3000K, 4000K)

97 (2700K, 3000K)

Color Control 3-step MacAdam ellipse

Refer to Color Code Selection Guide for available selections.

Luminous Flux 2403 lm @ 3000K, 80CRI

Ordered Separately. Field Changeable. Optics

RFL516M-SP Narrow (20°) Medium (25°) RFL516M-FL RFL516M-WF Wide (37°)

Passive thermal management provides silent operation to yield over 70% lumen maintenance for a minimum of 50,000 operation hours in 25°C (77°F) ambient.

**LABELS** 

cETLus Listed

WARRANTY

5 Years

# ORDERING INFORMATION

			Color Code	
SYSTEM	SERIES	CCT	CRI	FINISH
<b>H2</b> = Jesco H1 Track or Halo <sup>1</sup> Power-Trac	L516M	<b>27</b> – 2700K	<b>80</b> – 80	B - Black
L2 = Jesco L Track or Lightolier <sup>2</sup> Lytespan Track		<b>30</b> – 3000K	<b>90</b> – 90	<b>W</b> – White
J2 = Jesco J1, J2 or Juno <sup>3</sup> Trac-Master		<b>35</b> – 3500K	<b>97</b> – 97	
		<b>40</b> – 4000K		
	L516M			

Reflector Options (Ordered Separately. Field Changeable)

RFL516M-SP Narrow RFL516M-FL Medium RFL516M-WF Wide

<sup>1</sup>Halo is a registered trademark of Cooper Lighting. <sup>2</sup>Lightolier is a registered trademark of Philips Lighting. <sup>3</sup>Juno is a registered trademark of Juno Lighting.



www.jescolighting.com support@jescolighting.com Tech Support: 855.592.0029 15 Harbor Park Drive Port Washington, NY 11050 Main Line: 800.527.7796

219 South 6th Ave City of Industry, CA 91746 Main Line: 855.654.0110 Fax Line: 626.333.2955

7/1/2015



Туре	
Project	
Catalog No.	

# **COLOR CODE SELECTION GUIDE**

CCT	CRI	Color Code
	80	2780
2700K	90	2790
	97	2797

CCT	CRI	Color Code
	80	3080§
3000K	90	3090
	97	3097

CCT	CRI	Color Code
3500K	80	3580

CCT	CRI	Color Code
40001/	80	4080§
4000K	90	4090
		00 . 101 .

### §QuickShip

# RECOMMENDED DIMMERS

Manufacturer	Model
	DLC03P
Cooper <sup>1</sup>	DAL06P
	SLC03P
	S-603PG
Lutron <sup>2</sup>	DVCL-153P
LULION	DV-600P
	TGCL-153P

Manufacturer	Model
	SELV-300P
	TG-600P
	LG-600P
Lutron	S-600P
	MAELV-600
	FAELV-500
	DVELV-303P

Manufacturer	Model
	IPI06-1LZ
	IPE04
Leviton <sup>3</sup>	VPE06
	6683-IW
	6161
	6633-P
Lightolier <sup>4</sup>	ZPE260QEW

JESCO recommends testing your unique dimming configuration as the exact application may affect dimming performance.

# APPLICATION DATA

## **CCT Correction Factor**

CCT	CRI	Factor
	80	0.95
2700K	90	0.74
	97	0.52

CCT	CRI	Factor
	80	1.00
3000K	90	0.78
	97	0.58

CCT	CRI	Factor
3500K	80	1.03

CCT	CRI	Factor
40001/	80	1.04
4000K	90	0.88

## **Notes and Definitions:**

Beam spread is to 50% center beam candlepower (CBCP).

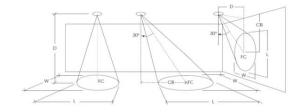
D = Distance to floor or wall.

 ${\sf FC}={\sf Footcandles}$  on floor or wall at center beam aiming location.

L = Effective Visual Beam length in feet (50% of maximum footcandle level).

W = Effective Visual Beam width in feet (50% of maximum footcandle level).

CB = Distance across or down to center beam location.



	0° Aiming Angle Horizontal Footcandles					30° Aiming Angle Horizontal Footcandles					30"	30° Aiming Angle Vertical Footcandles					500		60° Aiming Angle Vertical Footcandles		
NARROW 20° CBCP = 11,661	D	FC	L	W		D	FC	L	W	CB	D	FC	L	W	CB		D	FC	L	W	СВ
	5.0'	466	1.8	1.8		5.0'	303	2.4	2.0	2.9	3.0'	162	4.7	2.1	5.2		3.0'	8 <del>4</del> 2	1.4	1.2	1.7
	7.5'	207	2.7	2.7		7.5'	135	3.6	3.1	4.3	4.0'	91	6.2	2.8	6.9		4.0'	473	4.9	1.6	2.3
	10.0'	117	3.6	3.6		10.0'	76	4.8	4.1	5.8	5.0'	58	7.8	3.5	8.7		5.0'	303	2.4	2.0	2.9
	12.5'	75	4.5	4.5		12.5'	48	5.9	5.1	7.2	6.0'	40	9.3	4.2	10.4		6.0'	210	2.9	2.4	3.5
MEDIUM 25° CBCP = 9,128	D	FC	L	W		D	FC	L	W	CB	D	FC	L	W	CB		D	FC	L	W	CB
	5.0'	365	2.3	2.3		5.0'	237	3.1	2.7	2.9	3.0'	127	6.6	2.8	5.2		3.0'	659	1.9	1.6	1.7
	7.5'	162	3.5	3.5		7.5'	105	4.7	4.0	4.3	4.0'	71	8.8	3.7	6.9		4.0'	371	2.5	2.1	2.3
	10.0'	91	4.7	4.7		10.0'	59	6.3	5.3	5.8	5.0'	46	11.0	4.6	8.7		5.0'	237	3.1	2.7	2.9
	12.5'	58	5.8	5.8		12.5'	38	7.8	6.7	7.2	6.0'	32	13.2	5.5	10.4		6.0'	165	3.8	3.2	3.5
DE 37° = 5,910	D	FC	L	W		D	FC	L	W	CB	D	FC	L	W	CB		D	FC	L	W	CB
	5.0'	236	3.4	3.4		5.0'	154	4.6	3.9	2.9	3.0'	82	12.1	4.0	5.2		3.0'	427	2.8	2.3	1.7
	7.5'	105	5.0	5.0		7.5'	68	7.0	5.8	4.3	4.0'	<del>4</del> 6	16.1	5.4	6.9		4.0'	2 <del>4</del> 0	3.7	3.1	2.3
WIDE CBCP =	10.0'	59	6.7	6.7		10.0'	38	9.3	7.7	5.8	5.0'	30	20.2	6.7	8.7		5.0'	154	4.6	3.9	2.9
CB	12.5'	38	8.4	8.4		12.5'	25	11.6	9.7	7.2	6.0'	21	24.2	8.0	10.4		6.0'	107	5.6	4.6	3.5

<sup>1</sup>Cooper is a registered trademark of Cooper Industries <sup>2</sup>Lutron is a registered trademark of Lutron Electronics, Inc.
<sup>3</sup>Leviton is a registered trademark of Leviton Mfg. Co., Inc.
<sup>4</sup>Lightolier is a registered trademark of Phillips Lighting.



www.jescolighting.com support@jescolighting.com Tech Support: 855.592.0029 15 Harbor Park Drive Port Washington, NY 11050

Main Line: 800.527.7796 Fax Line: 855.265.5768

219 South 6th Ave City of Industry, CA 91746 Main Line: 855.654.0110 Fax Line: 626.333.2955

7/1/2015