## **NUTP81 Series** Type 24V Continuous High Output LED Tape Light Project Source: 6.5W/ft. LED Catalog No. 450lm/ft. Notes PRODUCT DESCRIPTION **PRODUCT IMAGES & DIMENSIONS** High Output Continuous LED Tape is the perfect solution when you need more light than Standard LED Tape. Producing 450 lumens per foot, the High Output Continuous LED Tape uses the same connectors and accessories as the Continuous Hy-Brite LED Tape. The low profile tape is the ideal for coves, architectural details, under and in cabinets, toe kicks, and back lighting. FEATURES • 16' or 100' Spool - Economical and Efficient . 24V DC system · 450 lumens per foot Single color illumination in three color temperatures (2700K, 3000K or 4200K) Field cuttable every 4" or 6 LEDs Easy to install; pre-applied 3M<sup>™</sup> tape or acrylic mounting clips (included) **INCLUDED WITH EVERY 100' ROLL** (1) 100' Tape Light Roll, (50) Acrylic Mounting Clips with screws and (1) 12" Power Line Interconnector **INCLUDED WITH EVERY 16' ROLL** (1) 16' Tape Light Roll, (10) Acrylic Mounting Clips with screws and (1) 12" Power Line Interconnector SPECIFICATION Construction: The Contiunuous LED Tape can be cut every 6 LEDs at marked 4" intervals, cutting does not effect circuit. Easy flip NUTP81-W16LED style snap-on connectors connect to the cut ends. 16' Roll Mounting: Each Tape Light includes pre-applied 3M<sup>™</sup> adhesive tape for simple installation. Optional channels and clear acrylic clips are available. LIMITATIONS · Not rated or warranted for enclosed applications Tape light and most accessories are not rated for in-wall installation (NATL-W16-2 is rated for in-wall installations) · Do not install in where LED chips are exposed to direct sunlight, as damage to the phosphor will occur ELECTRICAL Input Voltage: 24V Lumens / Wattage: 450lm / 6.5W per foot Color Temperature: 2700K, 3000K or 4200K Color Rendering Index: 90+ CRI **Operating Temperature:** -25°C to 45°C Dimming: Dimmable with Dimmable LED Driver Maximum Run Length: 16'

#### LABELS AND LISTINGS

cULus Listed for Damp Location
3-Year Limited Warranty



#### NUTP81-W100LED 100' Roll



0.47"

#### 

## 24V Continuous High Output LED Tape Light

Length	CCT / CRI
NUTP81-W16LED = 16' Roll	927 = 2700K / 90 CRI
NUTP81-W100LED = 100' Roll	930 = 3000K / 90 CRI
NUTP81-WFTLED = Custom Cut (specify ft.)	942 = 4200K / 90 CRI

Example: NUTP81-W100LED930 = 100' 24V Continuous High Output LED Tape Light, 3000K / 90 CRI



6505 Gayhart Street, Commerce, CA 90040 Tel 800.686.6672 | www.noralighting.com | e-mail: nora@noralighting.com © 2023 Nora Lighting, Inc. All rights reserved. Specifications subject to change without notice.

# **NUTP81 Series**

24V Continuous High Output LED Tape Light Accessories

## Туре

## Project

## Catalog No.

## Notes



Flip Type DC Plug Connector

NATLCFC-609/3A	3
NATLCFC-609/12A	12
NATLCFC-609/48A	48
NATLCFC-609/96A	96

Flip connector connects NUTP81 series to a driver.



Flip Type Splice Connector NATLCFC-608/3A 3" NATLCFC-608/12A 12" NATLCFC-608/48A



Flip connector connects NUTP81 series to 24V input source (No DC plug)



Flip Type Interconnector Cable

3"

6"

12"

24"

48"

72"

96"

NATLCFC-603A	
NATLCFC-606A	
NATLCFC-612A	
NATLCFC-624A	
NATLCFC-648	
NATLCFC-672A	
NATLCFC-696A	

Allows easy linking of two pieces of NUTP81 series. Cables are flexible and can be moved in any direction.



## Flip Type Link Connector NATLCFC-600A

NATLCFC-600A	12mm
Allows connecting two pieces NUTP81 series	of



**Clear Acrylic Mounting Clips** 

NATHR-685 Pack of 15 Use in conjunction with adhesive

backing to attach Tape Light to a surface. Clear acrylic mounting clips are included with every Tape Light roll.



4' Channel

## NATHR-680


Mounts Tape Light to various surfaces. Field cuttable.

Aluminum



## Mounting Clips for Channels

NATL-CMC Pack of 15 Mounting clips for NATL-C23, NATL-C24 and NATL-C27. Pack includes 15 mounting clips.



## 4' Shallow Recessed Channel

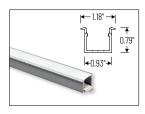
NATL-C23A Aluminum Used to mount tape light recessed in a surface. Plastic diffuser and end caps included Field cuttable



## 4' Shallow Channels

NATL-C24A	Aluminum
NATL-C24B	Black
NATL-C24W	White

Used to mount tape light to various surfaces. Plastic diffuser and end caps included. Field cuttable.



## 4' Deep Recessed Channel

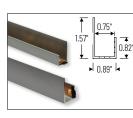
NATL-C25A Aluminum Used to mount tape light recessed in a surface. Plastic diffuser and end caps included. Field cuttable.



4' Deep Channels

NATL-C26A	Aluminum
NATL-C26B	Black
NATL-C26W	White

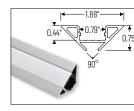
Used to mount tape light to various surfaces. Plastic diffuser and end caps included. Field cuttable.



4' J-Style Channel

NATL-C27A Aluminum

Used to mount tape light to various surfaces. Field cuttable.



4' Corner Channels

NATL-C28A	Aluminum	
NATL-C28B	Black	
NATL-C28W	White	
	a di sa sa sa sa sa sa sa sa sa	

Plastic diffuser and End caps included. Field cuttable



# **NUTP81 Series**

24V Continuous High Output LED Tape Light Drivers & Accessories

24V 24W

24V 45W



Direct Plug-In LED Driver

NATL-524W NATL-545W Input Voltage: 120V

Cable Length: 6'



Direct Plug-In LED Driver

NATL-596W 24V 96W Input Voltage: 120V Input Wire: 5' Cord and Plug Output Wire: 44" Power line connector



Class II Hardwire LED Driver

NATL-5100HW 24V 81.6W Input Voltage: 120-240V Dimming: Non-Dimmable Includes: 10' Power Line Connector



Class II Hardwire LED Driver 0-10V Dimming

Type Project

Notes

Catalog No.

NATL-5096-24-HWD10 24V 81.6W Input Voltage: 120-277V Dimming: 0-10V

Includes: 10' Power Line Connector



Class II Hardwire LED Driver ELV Dimming

NATLED-5040HW NATLED-5075HW

Input Voltage: 120V

24V 75W

24V 40W

Dimming: ELV Includes: 10' Power Line Connector

Touch Dimmer with Memory

72W max., no power fail memory, touch

NATL-518W

on/off and hold to dim.



Class II Hardwire LED Driver with Breakers, MLV Dimming

NMT-303/24C2D1 120V/24V NMT-303/24C2D2 277V/24V

Input Voltage: 120V or 277V Dimming: Magnetic Low Voltage Breakers: (3) 100W NOTE: Power Line Connector(s) not included

Low Voltage Splice Box

Use to join low voltage lead to power

NATL-415W

line connector.



Class II Hardwire LED Driver with Regulator, MLV Dimming

NMTD-60/24D 24V 60W NMTD-96/24D 24V 96W

Input Voltage: 120-277V Dimming: Magnetic Low Voltage Regulator: Integral regulator for constant current and voltage Includes: 10' Power Line Connector

Terminal Block

NATL-407

NATL-408



NEXUS® All-in-One LED Driver and Dimmer

NATL-SWEX60/24A	24V 60W
NATL-SWEX100/24A	24V 100W
NATL-SWEX/3FP	3 Face Plates

Input Voltage: 120V Dimming: Integral Dimmer Description: Eliminates the driver and

Wire Clip, Plastic - 10pk

NATL-404W

NATL-405W

NATL-406W

allows 120V input and 24V output from a single gang box. 100-5% dimming and on/off switch.



J-Clip

NATL-422B	Black
NATL-422W	White

es wire pe and cover.




Power Line Connector

NALTL-10	10' Power Line
Naltl-30	30' Power Line
For use with Class	II drivers. Carries
output from driver	, requires power line
interconnectors	

NATL-302W 5" Splitter

Splits power line connector into two



2' Wire Raceway

Over the Wire	NATL-422W
Square Clip	Field-cuttable plastic. Include
	channel with double faced tap

4-Way

8-Way

2-3/8"L x 1-1/8"W x 7/8"D

4"L x 1-1/8"W x 7/8"D