
RUCK JOB NAME

PH: 714.259.9959 88 Maxwell Irvine, CA 92618 FAX: 714.259.9969

www.brucklighting.com

LM-79



30K 3000K, static white LED 35K 3500K, static white LED 3018 3000K, dim to 1800K, warm dim LED Not applicable to LE26 option. Do not include in LE26 ordering code. 901 90 CRI, static white 952 95 CRI, warm dim Not applicable to LE26 option. Do not include in LE26 ordering code. canopy, black with black cable canopy, white with white cable canopy, matte chrome with black cable ECO/HALO black with black cable ECO/HALO white with white cable ECO/HALO white with white cable ECO/HALO white with white cable GEO black with black cable GEO white with white cable GEO matte chrome with black cable Zonyx matte chrome with black cable ASH BCH BLU EBY GRN blue ebony green grey oak ocher GYO OCH PGR INNER pale green PTB petiribi red SHADE COLOR ROS rose TRC teracotta white wenge yellow light petrol WNG YLW VLT violet

ORDERING CODE

Follow the steps to specify your fixture, example: WEP - CAM - 67 - LLED - 3018 - 95 - PBK - GYO - RED

NOTES 1. 90 CRI for static white only. 2. 95 CRI for warm dimming only. 3. 78 available in PBK mounting only.

4. 15W E26 socket available, use base option code LE26-15

COLOR OPTIONS



DESCRIPTION

WEP Light (Wood Ecological Project) is designed, handcrafted in Argentina and assembled in the USA. A two-sided wood veneer section is fused with a malleable center panel for strength and flexibility to create a work of art in a variety of styles and sizes. A plethora of colors for interior and exterior of the shade are offered. Acoustic WEP lights are offered in multiple shapes and sizes and are NRC rated by a third-party lab for absorption efficiency. The natural recycled wood in many finish options, is complimented by a natural Argentinian lamb's wool inner shade for superior absorption. Factory assembly for most shades.

Due to hand-crafted nature, colors may vary from fixture to fixture and from photo.

HOUSING

- Sustainable, recycled, reconstructed wood veneer
- Factory assembled shades with some exceptions due to size

MOUNTING

- Bayonet with 108" cord, field adjustable
- Optional track mounting options: Global Trac Systems, GEO track, ECO track / HALO® Power Trac track, and Zonyx track.
- Camila 56: 3.08 lbs.
- Camila 67: 3.94 lbs
- Camila 78: 6.12 lbs

LISTINGS

- ULus listed to UL1598 (suitable for indoor use and dry locations only)
- cUL listed to CSA C22.2 #250.0

| CCT AT LIGHT LEVEL (%LF) FOR WARM DIM LED | | |
|--|------|--|
| %LF | ССТ | |
| 100% | 3000 | |
| 50% | 2800 | |
| 25% | 2300 | |
| 10% | 1900 | |
| 5% | 1800 | |

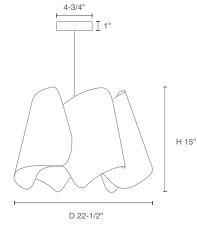
v.3.22.23 Camila Page 1 of 4

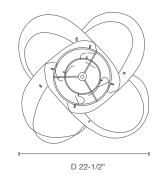


100252

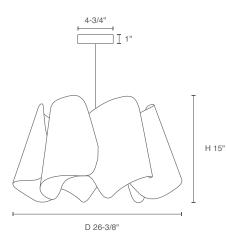
| Light Source | LLED - Static White LED | LLED - Warm Dim LED | LE26 - E26 Socket |
|--------------------|--|--|--|
| Performance | | | |
| LED | Cree CMT 1420 | Luminus CDM-9 | Lamp Dependant |
| Lumens | 1150 lm | 850 lm | |
| CCT | 3000K or 3500K | 3000K to 1800K | |
| SDCM | 2-Step MacAdam Ellipse | 3-Step MacAdam Ellipse | |
| CRI | >90 | >95 | |
| Lumen Maintenance | L ₉₀ > 41,500 hours | L ₇₀ > 54,000 hours | |
| Technical Specs | | | |
| Socket Listing | Integrated LED module | Integrated LED module | Medium E26 base socket |
| | ETLus Listed to UL1598, and UL1574 | ETLus Listed to UL1598, and UL1574 | ETLus Listed to UL1598, and UL1574 |
| | (Suitable for dry locations only) | (Suitable for dry locations only) | (Suitable for dry locations only) |
| | cETL Listed to CSA C22.2 #250.0 and #9.0 | cETL Listed to CSA C22.2 #250.0 and #9.0 | cETL Listed to CSA C22.2 #250.0 and #9.0 |
| Mounting | | | |
| Canopy | 120-277Vac, 50/60Hz input | 120-277Vac, 50/60Hz input | 120Vac input |
| | 14.3W, 14.9VA | 15.6W, 16.1VA | 100W, 100VA (max 100W lamp) |
| | Tri-mode dimming (Triac, ELV and 0-10V) | Tri-mode dimming (Triac, ELV and 0-10V) | Dimmable (with compatible lamp) |
| Line Voltage Track | 120Vac, 50/60Hz input | 120Vac, 50/60Hz input | 120Vac input |
| | 14.3W, 14.9VA | 15.6W, 16.1VA | 100W, 100VA (max 100W lamp) |
| | Triac and ELV phase dimming | Triac and ELV phase dimming | Dimmable (with compatible lamp) |
| | Connects to line voltage adapter (ECO, GEO, Zonyx) | Connects to line voltage adapter (ECO, GEO, Zonyx) | Connects to line voltage adapter (ECO, GEO, Zonyx) |
| Warranty | | | |
| | 5 year limited fixture warranty | 5 year limited fixture warranty | 1 year limited fixture warranty |

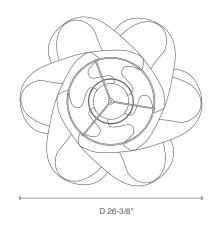




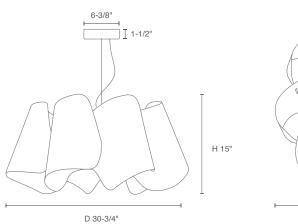


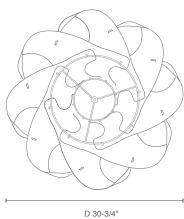
CAMILA 56





CAMILA 67

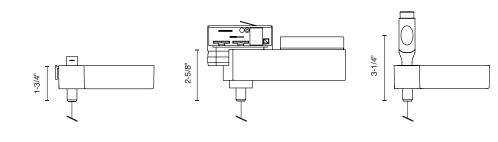




100252

CAMILA 78





LLED-ECO

LLED-GEO

LLED-ZONMC