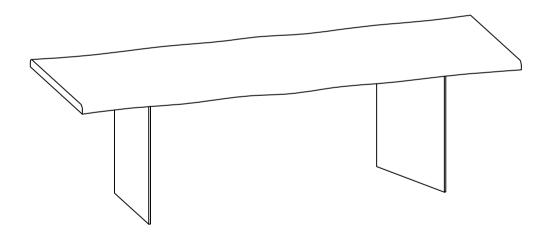


ASSEMBLY INSTRUCTIONS.

EVANS DINING TABLE
VE-1085-18



THANK YOU FOR YOUR PURCHASE!

PARTS AND HARDWARE.

PARTS LIST

NO.	DESCRIPTION	IMAGE	Q'TY
P1	TABLE TOP		1
P2	METAL BASE	•	2

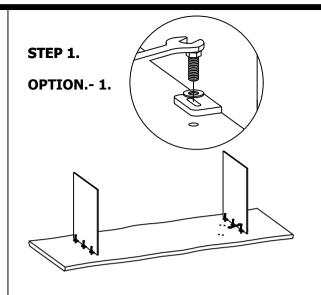
HARDWARES LIST

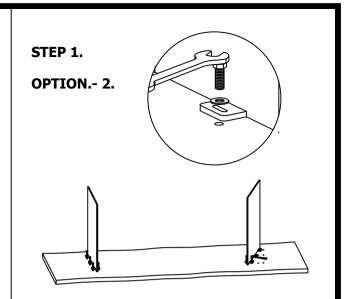
NO.	DESCRIPTION	IMAGE	Q'TY
H1	HEX BOLT	•	12
H2	SPANNER		1
Н3	WASHER	0	12

NOTES.

Thank you for purchasing this quality product! Be sure to check all packing material carefully for small part that may have come loose inside the carton during shipping.

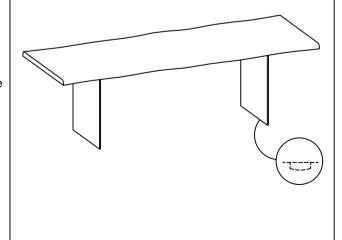
CAUTION: The item is heavy, assembly should be performed by two people.





STEP 2.

OPTION.- 1.



STEP 2.

OPTION.- 2.

