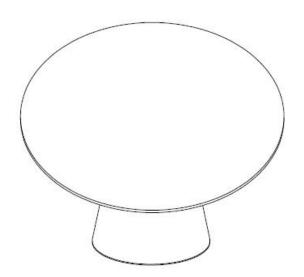


## **ASSEMBLY INSTRUCTIONS.**

OTAGO COFFEE TABLE WALNUT KC-1030-03

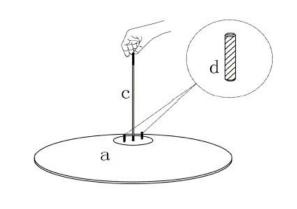


THANK YOU FOR YOUR PURCHASE!


## PARTS AND HARDWARE.

ø <sub>965*95mm</sub> b x 1	b x 1
M10*320mm C x 1	Ø10*30mm  d x 2
e x 1	©12*©25*1.0mm f x 1
g x 1	h x 4

STEP 1.



STEP 2.




## NOTES.

Thank you for purchasing this quality product! Be sure to check all packing material carefully for small part that may have come loose inside the carton during shipping

**CAUTION:** The item is heavy, assembly should be performed by two people.

STEP 3.



STEP 4.

