# **RIJCK** JOB NAME

PH: 714.259.9959 88 Maxwell Irvine, CA 92618 FAX: 714.259.9969

www.brucklighting.com



ORDERING CO	DDE		LM-79	
SERIES	WEP	wep pendant		
TYPE	PAU	paulina		
SIZE	50 60 80 <sup>3</sup>	50 pendant, 1 x light source 60 pendant, 1 x light source 80 pendant, 1 x light source		
LIGHT SOURCE	LE26⁴ LLED	E26 socket LED, 1000 lm		
сст	30K 35K 3018 Not applicable to	3000K, static white LED 3500K, static white LED 3000K, dim to 1800K, warm dim LED LE26 option. Do not include in LE26 ordering code.		
CRI	90 <sup>1</sup> 95 <sup>2</sup> Not applicable to	90 CRI, static white 95 CRI, warm dim LE26 option. Do not include in LE26 ordering code.		
MOUNTING OPTION	PBK PWH PMC ECOBK ECOWH ECOMC GEOBK GEOWH GEOMC ZONMC	canopy, black with black cable canopy, white with white cable ECO/HALO black with black cable ECO/HALO black with black cable ECO/HALO matte chrome with black cable GEO black with black cable GEO white with white cable GEO white with white cable GEO white chrome with black cable Zonyx matte chrome with black cable		
OUTER SHADE COLOR	ASH BCH EBY GRN GYO OCH PGR PTB REOS TRC WNG YLW LPT VLT	ash beech blue ebony grey oak ocher pale green petiribi red rose teracotta white wenge yellow light petrol violet		
INNER SHADE COLOR	ASH BCH EBY GRN OCH PGR PTB REOS TRC WNG YLW LPT VLT	ash beech blue ebony grey oak ocher pale green petiribi red rose teracotta white wenge yellow light petrol violet		
,				

# ORDERING CODE

Follow the steps to specify your fixture, example: WEP - PAU - 60 - LLED - 35K - 90 - GEOBK - PTB - PTB

NOTES 1. 90 CRI for static white only. 2. 95 CRI for warm dimming only. 3. 80 available in PBK mounting only. 4. 15W E26 socket available, use base option code LE26-15.



# **COLOR OPTIONS**



### DESCRIPTION

WEP Light (Wood Ecological Project) is designed, handcrafted in Argentina and assembled in the USA. A two-sided wood veneer section is fused with a malleable center panel for strength and flexibility to create a work of art in a variety of styles and sizes. A plethora of colors for interior and exterior of the shade are offered. Acoustic WEP lights are offered in multiple shapes and sizes and are NRC rated by a third-party lab for absorption efficiency. The natural recycled wood in many finish options, is complimented by a natural Argentinian lamb's wool inner shade for superior absorption. Factory assembly for most shades.

Due to hand-crafted nature, colors may vary from fixture to fixture and from photo.

## HOUSING

- Sustainable, recycled, reconstructed wood veneer
- Factory assembled shades with some exceptions due to size

### MOUNTING

- Bayonet with 108" cord, field adjustable
- Optional track mounting options: Global Trac Systems, GEO track, ECO track / HALO® Power Trac track, and Zonyx track.
- Paulina 50: 2.97 lbs.
- Paulina 60: 3.96 lbs.
- Paulina 80: 6.04 lbs.

# LISTINGS

- ULus listed to UL1598 (suitable for indoor use and dry locations only)
- cUL listed to CSA C22.2 #250.0

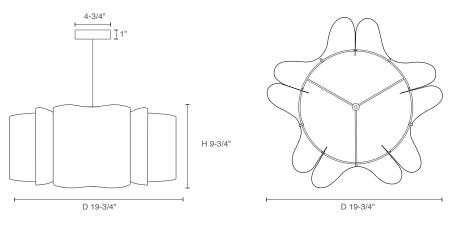
CCT AT LIGHT LEVEL (%LF) FOR WARM DIM LED				
%LF	ССТ			
100%	3000			
50%	2800			
25%	2300			
10%	1900			
5%	1800			



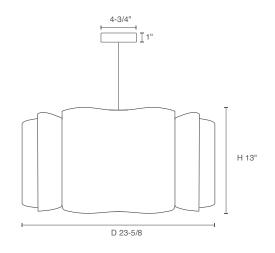
Light Source	LLED - Static White LED	LLED - Warm Dim LED	LE26 - E26 Socket
Performance			
LED	Cree CMT 1420	Luminus CDM-9	Lamp Dependant
Lumens	1150lm	850lm	
CCT	3000K or 3500K	3000K to 1800K	
SDCM	2-Step MacAdam Ellipse	3-Step MacAdam Ellipse	
CRI	>90	>95	
Lumen Maintenance	L <sub>90</sub> > 41,500 hours	L <sub>70</sub> > 54,000 hours	
Technical Specs			
Socket Listing	Integrated LED module	Integrated LED module	Medium E26 base socket
	ETLus Listed to UL1598, and UL1574	ETLus Listed to UL1598, and UL1574	ETLus Listed to UL1598, and UL1574
	(Suitable for dry locations only)	(Suitable for dry locations only)	(Suitable for dry locations only)
	cETL Listed to CSA C22.2 #250.0 and #9.0	cETL Listed to CSA C22.2 #250.0 and #9.0	cETL Listed to CSA C22.2 #250.0 and #9.0
Mounting			
Canopy	120-277Vac, 50/60Hz input	120-277Vac, 50/60Hz input	120Vac input
	14.3W, 14.9VA	15.6W, 16.1VA	100W, 100VA (max 100W lamp)
	Tri-mode dimming (Triac, ELV and 0-10V)	Tri-mode dimming (Triac, ELV and 0-10V)	Dimmable (with compatible lamp)
Line Voltage Track 1	120Vac, 50/60Hz input	120Vac, 50/60Hz input	120Vac input
	14.3W, 14.9VA	15.6W, 16.1VA	100W, 100VA (max 100W lamp)
	Triac and ELV phase dimming	Triac and ELV phase dimming	Dimmable (with compatible lamp)
	Connects to line voltage adapter (ECO, GEO, Zonyx)	Connects to line voltage adapter (ECO, GEO, Zonyx)	Connects to line voltage adapter (ECO, GEO, Zonyx)
Warranty			1
	5 year limited fixture warranty	5 year limited fixture warranty	1 year limited fixture warranty

100261

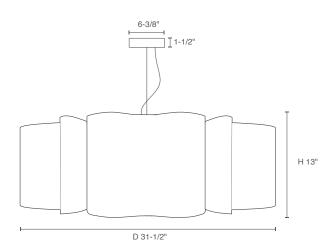








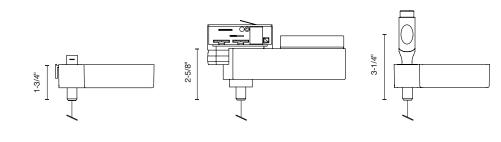






100261





LLED-ECO

LLED-GEO

LLED-ZONMC