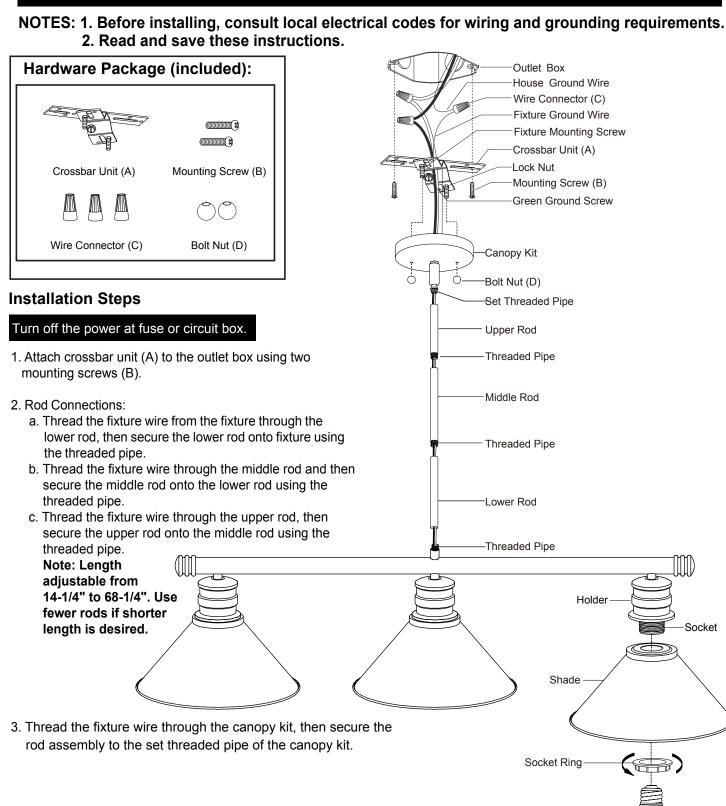
ASSEMBLY AND INSTALLATION INSTRUCTIONS

H0269

WARNING: TO AVOID RISK OF ELECTRICAL SHOCK, BE SURE TO SHUT OFF POWER BEFORE INSTALLING OR SERVICING THIS FIXTURE.



Max.60W Type A Bulb (not included)

- 4. Pull out the source wires from the outlet box. Make wire connections using wire connectors (C) as follows:
 - ---Connect the smooth-coated wire (marked) from the fixture to the black wire from the power source.
 - ---Connect the ribbed-coated wire (unmarked) from the fixture to the white wire from the power source.
 - ---Attach the fixture ground wire to the crossbar unit (A) with the green ground screw, then connect it to the house ground wire with a wire connector (C).

Carefully put the wires back into the outlet box.

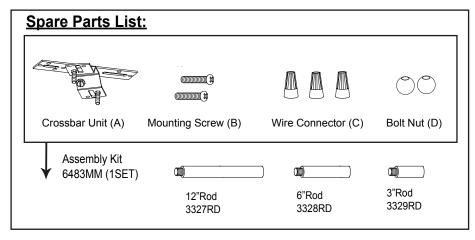
- 5. Attach the canopy kit to the crossbar unit (A) by inserting the fixture mounting screws, then secure it with two bolt nuts (D).
- 6. Attach the metal shades to sockets and secure them with the socket rings.
- 7. Install 3 x 60W max. medium base bulbs (not included).

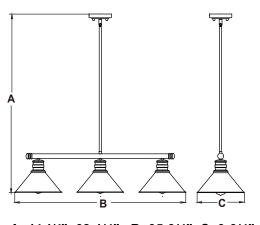
 Check relamping label at socket area or packaging for maximum wattage allowed.
- 8. Angled mounting recommended for a vaulted or angled ceiling. (See Fig.1)

Support Brace Outlet Box Canopy Coupling Kit

Turn on the power at fuse or circuit box

The following parts are available for reorder if damaged or missing.





A: 14-1/4"~68-1/4" B: 35-3/4" C: 9-3/4"

1 Year Warranty

Vaxcel warrants all of our products against defects in workmanship and finishes for one year following the date of shipment.

Exclusions: This warranty does not include the failure of products from extreme acts of nature; environmental conditions not suited for the products intended use; operation in temperatures outside of the range specified in the instruction manual; usage with improper power supply, power surges or dips. For coastal locations, some corrosion is considered normal for the environment.

Vaxcel reserves the right to repair, replace or issue a credit for any properly installed product, provided it is returned per RMA instruction. This warranty is limited to the cost of the product only and does not extend to transportation, installation or replacement costs.

How can warranty service be obtained? info@vaxcel.com
1-800-482-9235

