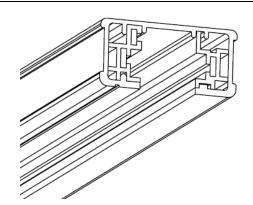
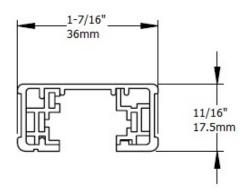


Туре	
Project	
Catalog No.	





DESCRIPTION

Track / Power Distribution System suitable for retail, commercial and residential use. Compatible with wide selection of JESCO H and H2 track lighting fixtures. Ships with one H1EC (end cap) installed.

CONSTRUCTION

Extruded aluminum housing. Solid copper bus bars equivalent to #12 AWG wire. Independent ground conductor.

MOUNTING

Surface mount to finished ceiling. Toggle bolts included. Suspend from finished ceiling using **HSK100** and appropriate stem. Add SK101 adaptor for sloped ceiling. T-Bar ceiling mount using **TBC**.

ELECTRICAL

120V 50/60 Hz 20A max

LABELS

cULus Listed

ORDERING INFORMATION

TRACK SYSTEM H1TR = Jesco H1 Track	LENGTH 2 = 2' 4 = 4' 6 = 6' 8 = 8'	FINISH -BK – Black -WT – White	
H1TR		-	

Power Feeds and Connectors		
H1LE	End feed	
H1LEC	End feed with outlet box cover	
H1LEBX	Conduit end feed	
H1FC	Floating canopy	
H1IJ	Mini I joiner	
H1ILP	Adjustable I or L connector/feed	

Adjustable T connector/feed H1TP H₁XP X connector/feed

H1FLXJ Flexible joiner

T-Bar Ceiling H1TBH

T-Bar outlet box housing **TBC** T-Bar attachment clip

Fixture Extensions

H2HVFE12	12" line voltage fixture extension
H2HVFE18	18" line voltage fixture extension
H2HVFE24	24" line voltage fixture extension
H2HVFE36	36" line voltage fixture extension
H2HVFE48	48" line voltage fixture extension
LVFE06	6" low voltage fixture extension
LVFE12	12" low voltage fixture extension
LVFE18	18" low voltage fixture extension
LVFE24	24" low voltage fixture extension
LVFE36	36" low voltage fixture extension
LVFE48	48" low voltage fixture extension

Suspension

HSK100 Suspension canopy **HSK102** Wireway cover for suspension Suspension stem coupling SK100 SK101 Sloped ceiling suspension adaptor **SK106** 6" suspension stem **SK112** 12" suspension stem 18" suspension stem **SK118** SK124 24" suspension stem SK136 36" suspension stem **SK148** 48" suspension stem

Accessories

Outlet box cover CP1 H1EC End cap



www.jescolighting.com support@jescolighting.com Tech Support: 855.592.0029 15 Harbor Park Drive Port Washington, NY 11050 Main Line: 800.527.7796

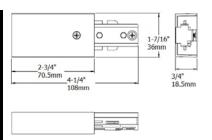
219 South 6th Ave City of Industry, CA 91746 Main Line: 855.654.0110 Fax Line: 626.333.2955



Туре	
Project	
Catalog No.	

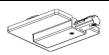


H1LE End Feed



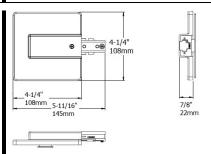
Direct wiring through ceiling with BX or end feed in suspension. **CP1** (outlet box cover) required over junction box. Accepts 3/8" or 1/2" (trade size) electrical fittings. Reversed polarity available upon request.

ORDERING INFORMATION	
ITEM NO. H1LE – End Feed H1LER – Reversed Polarity	FINISH -BK – Black -WT – White
H1LE	-



H1LEC

End Feed with Outlet Box Cover

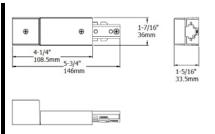


Wiring through junction box. Built-in junction box cover. Reversed polarity available upon request.

ORDERING INFORMATION		
FINISH		
-BK – Black		
-WT – White		
_		

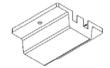


H1LEBX
Conduit End
Feed

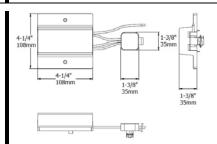


Surface conduit wiring. Accepts 3/8" or 1/2" (trade size) electrical fittings. Reversed polarity available upon request. Combine standard and reversed polarity for a conduit continuity kit.

ORDERING INFORMATION	
ITEM NO.	FINISH
H1LEBX – Conduit End Feed	-BK – Black
H1LEBXR – Reversed Polarity	-WT – White
LIAL EDV	
H1LEBX	-

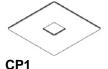


H1FC
Floating Canopy

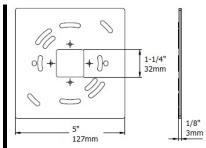


Wiring through junction box. Can be located anywhere along track. Comes with one **H1EC** (end cap).

ORDERING INFORMATION	
ITEM NO.	FINISH
H1FC – Floating Canopy	-BK – Black
	-WT – White
H1FC	-



Outlet Box Cover



Covers 4" junction box at feed point.

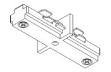
ORDERING INFORMATION	
ITEM NO.	FINISH
CP1 – Outlet box cover	-BK – Black -WT – White
CP1	-



www.jescolighting.com support@jescolighting.com **Tech Support:** 855.592.0029 15 Harbor Park Drive Port Washington, NY 11050 **Main Line:** 800.527.7796 219 South 6th Ave City of Industry, CA 91746 **Main Line:** 855.654.0110 **Fax Line:** 626.333.2955

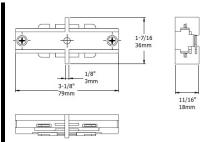
H1 TRACK SYSTEM SINGLE CIRCUIT 120V

Туре	
Project	
Catalog No.	



H₁IJ

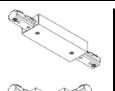
Mini I Joiner



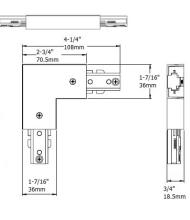
4-1/16" 104mm

Connects two track sections. Low profile design for a clean continuous run.

ORDERING INFORMATION		
ITEM NO. H1IJ – Mini I Joiner	FINISH -BK - Black -WT - White	
H1IJ	-	



Adjustable I or L Connector/Feed



Connects two track sections in a straight or 90° configuration. Ships with 90° cover installed, straight cover included. May be used as feed point. CP1 (outlet box cover) required over junction box.

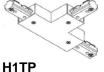


1-7/16"

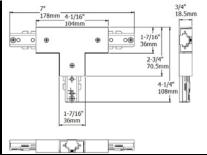
3/4" 18.5mm

ORDERING INFORMATION

ITEM NO. H1ILP – I or L Connector/Feed	FINISH -BK – Black -WT – White
H1ILP	_



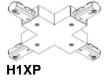
Adjustable T Connector/Feed



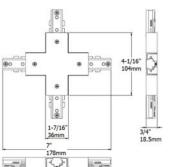
Connects three track sections in a T configuration. Adjustable for right or left application. May be used as feed point. CP1 (outlet box cover) required over junction box.

ORDERING INFORMATION
•

ITEM NO. H1TP – T Connector/Feed	FINISH -BK - Black -WT - White
H1TP	-



Χ Connector/Feed



Connects four track sections in an X configuration. Factory wired for two separate 90° runs. May be field wired for one run. May be used as feed point. CP1 (outlet box cover) required over junction box.

ORDERING INFORMATION

ITEM NO. H1XP – X Connector/Feed	FINISH -BK – Black -WT – White
H1XP	-



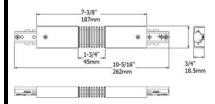
www.jescolighting.com support@jescolighting.com Tech Support: 855.592.0029 15 Harbor Park Drive Port Washington, NY 11050 Main Line: 800.527.7796

219 South 6th Ave City of Industry, CA 91746 Main Line: 855.654.0110 Fax Line: 626.333.2955




Туре	
Project	
Catalog No.	



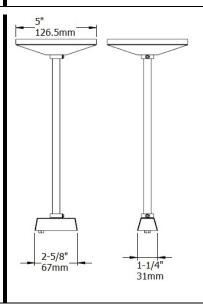


Connects two track sections up to 90° left, right, up or down.

ORDERING INFORMATION	
ITEM NO. H1FLXJ – Flexible Joiner	FINISH -BK – Black -WT – White
H1FLX.I	_







Suspend track from ceiling or junction box. Includes canopy and track bracket. Stem not included. Suspension stem in 6", 12", 18" 24", 36" and 48" are available to be ordered separately. Stem may be extended in any combination using **SK100** (suspension stem coupling).

For sloped ceiling application, add **SK101** (sloped ceiling suspension adaptor). One required per suspension canopy.

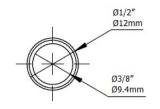
For electrical feed, add **HSK102** (wireway cover for suspension). One required per **H1LE** (end feed).

Use 2 per **H1TR2** (2' track) or **H1TR4** (4' track). Use 3 per **H1TR6** (6' track) or **H1TR8** (8' track).

ITEM NO. HSK100 – Suspension Canopy	FINISH -BK – Black -WT – White
HSK100	-



Suspension Stem



Suspend track from ceiling or junction box. Includes stem only. One required per **HSK100** (suspension canopy).

Available in 6", 12", 18" 24", 36" and 48". Stem may be extended in any combination using **SK100** (suspension stem coupling).

Use 2 per **H1TR2** (2' track) or **H1TR4** (4' track). Use 3 per **H1TR6** (6' track) or **H1TR8** (8' track).

ORDERING INFORMATION		
ITEM NO.	LENGTH	FINISH
SK1	 06 – 6" Suspension Stem 12 – 12" Suspension Stem 18 – 18" Suspension Stem 24 – 24" Suspension Stem 36 – 36" Suspension Stem 48 – 48" Suspension Stem 	-BK – Black -WT – White
SK1		-



www.jescolighting.com support@jescolighting.com **Tech Support:** 855.592.0029 15 Harbor Park Drive Port Washington, NY 11050 **Main Line:** 800.527.7796 219 South 6th Ave City of Industry, CA 91746 **Main Line:** 855.654.0110 **Fax Line:** 626.333.2955



H1 TRACK SYSTEM

SINGLE CIRCUIT

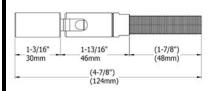
Туре	
Project	
Catalog No.	



SK101

Slope

Sloped Ceiling Suspension Adaptor



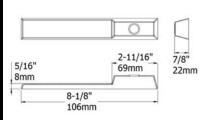
Suspend track from sloped ceiling. Use in conjunction with **HSK100** (suspension canopy). May be used to feed electrical wire up to 60° angle.

ORDERING INFORMATION		
ITEM NO. SK101 – Sloped Ceiling Adaptor	FINISH -BK – Black -WT – White	
SK101	-	



HSK102

Wireway Cover for Suspension



Conceals electrical feed wire from stem to **H1LE** (end feed). One required per **H1LE** (end feed).

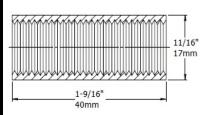
ORDERING INFORMATION	
ITEM NO. HSK102 – Wireway Cover	FINISH -BK – Black -WT – White
HSK102	-



SK100

■□■

Suspension Stem Coupling



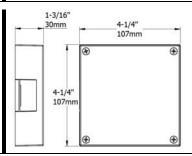
Connects two suspension stems to extend the drop. Suspension stem in 6", 12", 18" 24", 36" and 48" may be extended in any combination.

ORDERING INFORMATION	
ITEM NO. SK100 – Suspension Stem Coupling	FINISH -BK – Black -WT – White
SK100	-



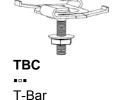
H1TBH

T-Bar Outlet Box Housing

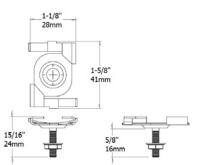


Direct wiring through ceiling tile with BX when T-Bar is directly above track. Accepts 3/8" or 1/2" (trade size) electrical fittings. Requires **H1LE**, **H1ILP**, **H1TP** or **H1XP**.

ORDERING INFORMATION	
ITEM NO. H1TBH – T-Bar Outlet Box Housing	FINISH -WT – White
H1TBH	-WT



Attachment Clip



Twists on to T-grid for fast, easy and secure installation. Fits 15/16" T-grid. Supports up to 25-lbs static load.

Use 2 per **H1TR2** (2' track) or **H1TR4** (4' track). Use 3 per **H1TR6** (6' track) or **H1TR8** (8' track).

ORDERING INFORMATION

ITEM NO

TBC - T-Bar Attachment Clip

TBC



www.jescolighting.com support@jescolighting.com **Tech Support:** 855.592.0029 15 Harbor Park Drive Port Washington, NY 11050 **Main Line:** 800.527.7796

Fax Line: 855.265.5768

219 South 6th Ave City of Industry, CA 91746 **Main Line:** 855.654.0110 **Fax Line:** 626.333.2955

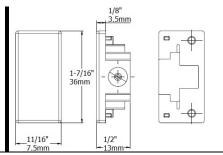


H1 TRACK SYSTEM

SINGLE CIRCUIT

Туре	
Project	
Catalog No.	



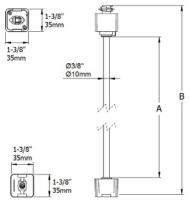


Covers end of track section. One included with each $\ensuremath{\mathbf{H1TR}}$ (JESCO H1 track).

ORDERING INFORMATION				
ITEM NO.	FINISH			
H1EC – End cap	-BK – Black -WT – White			
H1EC	-			



H2HVFE
Line Voltage
Fixture
Extension



Extends line voltage fixture from track. For use with H1TR (JESCO H1 track).

ORDERING INFORMATION				
ITEM NO. H2HVFE – Line voltage fixture extension	LENGTH 12 - A=12"/B=14.5" 18 - A=18"/B=20.5" 24 - A=24"/B=26.5" 36 - A=36"/B=38.5" 48 - A=48"/B=50.5"	FINISH -BK – Black -WT – White		
H2HVFE		-		

LVFE
Low Voltage
Fixture
Extension

Extends low voltage fixture lamp housing from transformer housing. Factory assembled.

ORDERING INFORMATION			
ITEM NO. LVFE – Low voltage fixture extension	LENGTH 06 – 6" (8.5" actual) 12 – 12" (14.5" actual) 18 – 18" (20.5" actual) 24 – 24" (26.5" actual) 36 – 36" (38.5" actual) 48 – 48" (50.5" actual)	FINISH -BK - Black -WT - White	
LVFE		_	



www.jescolighting.com support@jescolighting.com **Tech Support:** 855.592.0029 15 Harbor Park Drive Port Washington, NY 11050 **Main Line:** 800.527.7796 219 South 6th Ave City of Industry, CA 91746 **Main Line:** 855.654.0110 **Fax Line:** 626.333.2955